A Search Model of the Aggregate Demand for Safe and Liquid Assets^{*}

Ji Shen London School of Economics

Hongjun Yan Yale School of Management

January 17, 2014

*We thank Nicolae Garleanu, Arvind Krishnamurthy, Andrew Metrick, Dimitri Vayanos, Pierre-Olivier Weill, Randall Wright, and seminar participants at Yale and European Summer Symposium in Financial Markets for helpful comments. Please direct all correspondence to Hongjun Yan, Email: hongjun.yan@yale.edu. The latest version of the paper is available at http://faculty.som.yale.edu/hongjunyan/.

A Search Model of the Aggregate Demand for Safe and Liquid Assets

Abstract

Safe and liquid assets, such as Treasury bonds, are money-like instruments that command a convenience yield. We analyze this in a search model of two assets that differ in liquidity and safety. In contrast to the reduced-form approach, which puts the safe and liquid asset in utility function, we explicitly model investors' trading needs and the trading friction. One new insight from this approach is that the marginal investor's preference for safety and liquidity is no longer enough in determining the premium. Instead, the distribution of investors' preferences plays a direct role. The model implies that an increase in the supply of Treasury securities decreases the credit spread of investment-grade bonds, but increases the spread between investment-grade and junk bonds.

JEL Classification Numbers: G11, G23.

Keywords: Convenience Yield, Safe and Liquid Asset, Search.

1 Introduction

There has been growing interest in the role of "safe and liquid assets" in a financial system, especially since the recent financial crisis. One finding that emerges from these studies is that safe and liquid assets, such as Treasury bonds, are like money, commanding a sizeable premium for their safety and liquidity (Krishnamurthy and Vissing-Jorgensen 2012). What are the determinants of this premium? How does the supply of Treasury bonds affect the premium? When risky assets become more liquid, how does it affect their own prices, as well as the Treasury price? What is the welfare implication when traders invest to improve the liquidity of risky assets?

One framework for addressing these questions is a representative agent model. For example, Krishnamurthy and Vissing-Jorgensen (2012) follow the tradition of money-inthe-utility-function formulation (e.g., Sidrauski 1967) and include the Treasury holding in the representative investor's utility function. In equilibrium, the liquidity premium is determined such that the representative agent is indifferent between holding the Treasury and a less liquid asset. That is, the representative agent is the marginal investor whose indifference condition determines the liquidity premium. The appeal of this reduced-form approach is its simplicity, and one can analyze the liquidity premium without explicitly modeling investors' trading needs and trading frictions.

Our paper adopts an alternative framework, and explicitly models investors' trading needs and trading frictions. Not only does this make it possible to directly connect liquidity premium to trading frictions—it also reveals an important insight that is absent in the reduced-form representative agent framework. Specifically, the marginal investor's liquidity preference is no longer enough in determining the premium. Instead, the distribution of investors' liquidity preferences also plays a direct role. For example, we find that an increase in the supply of Treasury bonds may increase or decrease their liquidity premium, depending on the distribution of investors' liquidity preferences.

The intuition is the following. Suppose assets 1 and 2 have identical cash flows, but

asset 2 is "more liquid" than asset 1. In the reduced-form approach, asset 2 being more liquid is modeled as investors deriving a "convenience yield" from holding asset 2 (i.e., putting the holding of asset 2 in an investor's utility function). Let P_1 and P_2 be the prices of assets 1 and 2, respectively. The liquidity premium, $P_2 - P_1$, is determined by the present value of the marginal investor's convenience yield, that is, the marginal investor's liquidity preference fully determines the premium.

However, this is no longer the case once we explicitly take trading frictions into account. Suppose that asset 2 is perfectly liquid, and that the friction for trading asset 1 is that investors need to search in the market and can trade only when they meet their counterparties. In this case, the marginal investor's liquidity preference cannot fully determine the premium. To see this, suppose that P_1 decreases by one dollar due to a reduction of demand from its investors. We will see that, if the marginal investor between assets 1 and 2 remains the same, P_2 will decrease by less than one dollar, and hence the liquidity premium $P_2 - P_1$ will increase. The reason is that the marginal investor's value function is less sensitive to P_1 than to P_2 : Intuitively, since asset 2 is perfectly liquid, P_2 is the price at which an investor can transact right away. So, a one-dollar drop in P_2 leads to a one-dollar increase in his value function. In contrast, a one-dollar drop in P_1 leads to a *less-than-one-dollar* increase in his value function. This is due to the trading friction: P_1 is the price at which the investor can transact only when he meets his counterparty. There is a chance that the investor cannot find his counterparty before his trading need disappears. This point arises naturally once we explicitly account for the trading friction, but is absent in the reduced-form approach that abstracts away from trading frictions.

We formalize the above intuition in an infinite-horizon economy with two assets. In the baseline model, the two assets are claims to identical cash flows but have different liquidity. Asset 1 (e.g., agency debt) is less liquid, and trade occurs only when a buyer meets a seller. In contrast, asset 2 (e.g., Treasury) is perfectly liquid and transactions occur without any delay. There is a continuum of investors, whose trading needs are due to the changes of their valuations of the two assets. In particular, when a type- Δ investor receives \$1 from asset 1 or 2, he derives a utility of $1 + \Delta$. One interpretation for Δ is that the investor (e.g., an insurance company or pension fund) has a strong preference for long-term stable cash flows, and so his Δ is positive. Alternatively, Δ can be negative, representing the case where the investor has a liquidity shock and needs to sell his asset. Without loss of generality, we normalize the region for investors' types to $[0,\overline{\Delta}]$. An investor's type stays constant until the arrival of a shock. Once the shock arrives, his new type is drawn from a random variable, which has a density function of $f(\cdot)$ on $[0,\overline{\Delta}]$. Investors' types are independent from one another. Hence, in the steady state, $f(\cdot)$ is also the cross-sectional distribution of investors' types.

We show that, in equilibrium, there are two cutoff points, Δ^* and Δ^{**} , with $0 < \Delta^* < \Delta^{**} < \overline{\Delta}$. Investors with high types (i.e., $\Delta \in [\Delta^{**}, \overline{\Delta}]$) choose to buy asset 2, those with intermediate types (i.e., $\Delta \in [\Delta^*, \Delta^{**}]$) choose to buy asset 1, and those with low types (i.e., $\Delta \in [0, \Delta^*]$) choose not to buy any asset. Investors Δ^* and Δ^{**} are marginal investors: investor- Δ^{**} is indifferent between buying asset 1 and buying asset 2, while investor- Δ^* is indifferent between buying asset 1 and not buying any asset.

The liquidity preference of the marginal investor between the two assets (i.e., Δ^{**}) affects the liquidity premium, but, as explained earlier, it cannot fully pin down the liquidity premium. We find that the liquidity premium increases in Δ^{**} but decreases in Δ^* . Intuitively, a higher Δ^{**} means that trading delay is more costly for the investor. Hence, asset 2 commands a higher premium. How does Δ^* affect the liquidity premium? Since investor- Δ^* is the marginal investor between investing asset 1 and not investing, holding everything else constant, a decrease in Δ^* decreases P_1 . In response to this drop in P_1 , as noted earlier, P_2 would decrease less than P_1 does. That is, the liquidity premium $P_2 - P_1$ increases when Δ^* decreases.

Our model implies that an increase in the supply of asset 2 may increase or decrease the liquidity premium, depending on the distribution $f(\cdot)$. Intuitively, when the supply of asset 2 increases, it attracts more investors with high Δ , pushing down both Δ^{**} and Δ^{*} . As noted earlier, the liquidity premium increases in Δ^{**} but decreases in Δ^{*} . In the case illustrated in Panel A of Figure 1, for example, $f(\Delta^*)$ is significantly larger than $f(\Delta^{**})$. That is, there are many investors whose Δ is around Δ^* , but very few investors around Δ^{**} . When the supply of asset 2 increases, Δ^{**} decreases significantly, but Δ^* decreases only slightly. Hence, the impact from Δ^{**} dominates, and the increase in the supply of asset 2 decreases the liquidity premium. Similarly, in the case illustrated in Panel B of Figure 1, $f(\Delta^*)$ is significantly lower than $f(\Delta^{**})$. The impact from Δ^* dominates, and the increase in the supply of asset 2 increases the liquidity premium.

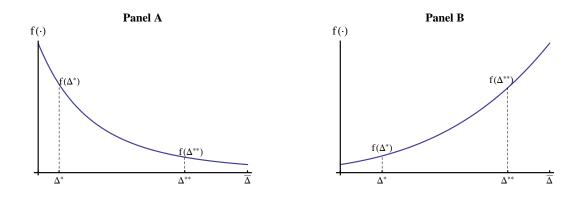


Figure 1: Distribution of liquidity preferences across investors $f(\cdot)$.

What are the empirical implications from this result? Suppose we interpret asset 2 as Treasury bonds and asset 1 as agency bonds or highly rated corporate bonds. Then, it might be reasonable to think this case is summarized by Panel A: a small fraction of investors have very high Δ . For example, commercial banks can use Treasury securities as collateral to issue checking accounts, and hedge funds can use them as collateral for their derivative positions. For most investors, however, their Δ is modest. In this case, the increase in Treasury supply decreases the yield spreads between Treasury and highly rated bonds, as documented in Krishnamurthy and Vissing-Jorgensen (2012). On the other hand, if we interpret asset 1 as junk bonds and asset 2 as bonds with investmentgrades and above, the case is more likely to correspond to Panel B, where very few investors are the marginal investors for asset 1 (i.e., $f(\Delta^*)$ is small). In this case, our model implies that the increase of the supply of Treasury securities increases the spread between junk bonds and investment-grade bonds.

When the search friction in market 1 is alleviated, how does it affect P_1 and P_2 ? Our model shows that it decreases P_2 , because when trading asset 1 is easier, asset 2 becomes relatively less appealing. Moreover, the liquidity improvement in market 1 has a mixed impact on P_1 . Intuitively, when the search becomes more difficult, sellers in market 1 are willing to accept a lower price to speed up their transactions. Similarly, buyers are willing to offer a higher price to reduce their waiting time. Hence, the total impact is mixed, and depends on the strength of the two forces.

Our welfare analysis on the investment in the search technology for market 1 shows that investors may over- or underinvest relative to a central planner. The reason is that the investment has two externalities. First, when an investor improves his search technology, it not only benefits himself, but also benefits his potential trading partners. This leads to a free-riding problem and underinvestment. Second, investment in the search technology helps more investors to execute their trades, and so reduces the number of investors in the market, making it more difficult for all investors to meet their counterparties. Investors don't internalize this negative externality and so overinvest relative to a central planner. Hence, the tradeoff between the two effects determines whether investors over- or underinvest in their search technology. We find that overinvestment occurs when investors' expected trading frequency is in the intermediate region.

Our paper belongs to the recent literature that analyzes asset prices in the search framework of Duffie, Garleanu, and Pedersen (2005), which has been extended to include risk-averse agent (Duffie, Garleanu, and Pedersen (2007)) and unrestricted asset holdings (Lagos and Rocheteau (2009)). The framework has been adopted to address a number of issues, such as security lending (Duffie, Garleanu, and Pedersen (2002)), liquidity provision (Weill (2007)), on-the-run/off-the-run premium (Vayanos and Wang (2007), Vayanos and Weill (2008)), cross-sectional returns (Weill (2008)), liquidity during a financial crisis (Lagos, Rocheteau, and Weill (2011)), as well as the interaction between corporate default decision and liquidity (He and Milbradt (2013)). Our paper is related to these studies, and one distinctive feature is our analysis of the supply effect on the premium. The key insight from our model is the contrast between the reduced-form approach and the search approach that explicitly accounts for trading frictions. This is parallel to the point stressed in the classical search-theoretical model of Kiyotaki and Wright (1989), which emphasizes the importance of explicitly modeling the frictions that render money essential.¹

2 The Model

Time is continuous and goes from 0 to ∞ . There is a continuum of investors, and the total population size is N. They have access to a riskless bank account with an interest rate r. There are two assets, assets 1 and 2, which are traded in two separate markets. The supplies for assets 1 and 2 are X_1 and X_2 , respectively, and $X_1 + X_2 < N$. In the baseline model, the two assets have the same cash flows, and each unit of the asset pays \$1 per unit of time until infinity. However, the market for asset 1 is less liquid. Specifically, let μ_1^b and μ_1^s be the measures of buyers and sellers in market 1. Then, a buyer meets a seller at the rate $\lambda \mu_1^s$, where $\lambda > 0$ is a constant. That is, during [t, t + dt) a buyer meets a seller with a probability $\lambda \mu_1^s dt$. Similarly, a seller meets a buyer at the rate $\lambda \mu_1^b$. Hence, the probability for an investor to meet his partner per unit of time is proportional to the population size of the investors on the other side of the market. The total number of matching pairs per unit of time is $\lambda \mu_1^s \mu_1^b$. The search friction reduces when λ increases, and completely disappears when λ goes to infinity. There is a search cost of ϵ per unit of time. That is, if an investor searches in the market for asset 1, he incurs a cost of ϵdt during [t, t + dt]. The market for asset 2 is more liquid. To simplify our analysis, we let the search friction in market 2 go to 0, i.e., investors in market 2 can trade instantly.

Investors have different types, and their types may change over time. If an investor's current type is Δ , he derives a utility $1 + \Delta$ when receiving the \$1 coupon from either

¹This idea has led to the so-called New Monetarist Economics, which emphasize that assets are valued not only for their fundamentals (i.e., claims to consumption goods) but also for their liquidity—the extent to which they facilitate exchange in an imperfect market (see Williamson and Wright (2010, 2011) for recent surveys). Some studies in this literature have explored its implications for finance; see, e.g., Lagos (2010) and Lester, Postlewaite, and Wright (2012).

asset. One interpretation for a positive Δ is that some investors, such as insurance companies, have a strong preference for long-term bonds, as modeled in Vayanos and Vila (2009). Another interpretation is that some investors can benefit from using those assets as collateral and so value them more, as discussed in Bansal and Coleman (1996) and Gorton (2010). An interpretation of a negative Δ can be that the investor suffers a liquidity shock and so finds it costly to carry the asset on his balance sheet. We assume that Δ can take any value in a closed interval. Without loss of generality, we can normalize the interval to $[0,\overline{\Delta}]$. Each investor's type changes independently with intensity κ . That is, during [t, t + dt), with a probability κdt , an investor's type changes and is independently drawn from a random variable, which has a cumulative distribution function $F(\cdot)$ and a density function $f(\cdot)$ on the support $[0,\overline{\Delta}]$.

The changes in investors' types make them trade the two assets. Following Duffie, Garleanu, and Pedersen (2005) and Vayanos and Wang (2007), we assume each investor can hold either 0 or 1 unit of only one of the assets. An investor can buy an asset only when he currently does not hold either asset, and can sell an asset only if he is currently holding the asset. All investors are risk-neutral and share the same time discount rate r. An investor's objective function is given by

$$\sup_{\theta_{1\tau},\theta_{2\tau}} \mathbf{E}_t \left[\int_t^\infty e^{-r(\tau-t)} \left((\theta_{1\tau} + \theta_{2\tau}) (1 + \Delta_\tau) d\tau - \epsilon \mathbf{1}_\tau d\tau - P_{1\tau} d\theta_{1\tau} - P_{2\tau} d\theta_{2\tau} \right) \right],$$

where $\theta_{1\tau}$ and $\theta_{2\tau}$ are the investor's holdings in assets 1 and 2 at time τ ; Δ_{τ} is the investor's type at time τ ; $\mathbf{1}_{\tau}$ is an indicator variable, which is 1 if the investor is searching to buy or sell asset 1, and 0 otherwise; and $P_{i\tau}$, for i = 1, 2, is asset *i*'s price at time τ and will be determined in equilibrium.

2.1 Demographics

Investors can be classified into three categories: owners of asset 1 ($\theta_{1t} = 1$ and $\theta_{2t} = 0$), owners of asset 2 ($\theta_{1t} = 0$ and $\theta_{2t} = 1$), and non-owners (i.e., $\theta_{1t} = \theta_{2t} = 0$). This section describes each category in detail. A non-owner with a type Δ has three choices: search to buy asset 1, buy asset 2, or stay inactive. Define the following notations $\mathcal{N} \equiv [0, \Delta_0^*]$, $\mathcal{B}_1 \equiv [\Delta_0^*, \Delta_0^{**}], \mathcal{B}_2 \equiv [\Delta_0^{**}, \overline{\Delta}].$ We will show later that a non-owner's optimal choice can be summarized as

$$\begin{cases} \text{stay inactive if } \Delta \in \mathcal{N}, \\ \text{search to buy asset 1 if } \Delta \in \mathcal{B}_1, \\ \text{buy asset 2 if } \Delta \in \mathcal{B}_2. \end{cases}$$
(1)

That is, he buys asset 2 if $\Delta \in \mathcal{B}_2$, searches to buy asset 1 if $\Delta \in \mathcal{B}_1$, and stays inactive if $\Delta \in \mathcal{N}$. There are two cutoff points, Δ_0^* and Δ_0^{**} . A non-owner is indifferent between staying inactive and searching to buy asset 1 at Δ_0^* , and is indifferent between searching to buy asset 1 and buying asset 2 at Δ_0^{**} . Note that due to the search friction in market 1, the buyers of asset 1 face a delay in their transactions. In the meantime, their types may change, and they may choose to take other actions accordingly. In market 2, however, the buyers become owners of asset 2 instantly.

An owner of asset 1 has two choices: search to sell asset 1 or hold on to it. Define the following notations $S_1 \equiv [0, \Delta_1^*], \mathcal{H}_1 \equiv [\Delta_1^*, \overline{\Delta}]$. We will show later that this investor's optimal choice can be summarized as

$$\begin{cases} \text{ search to sell his asset if } \Delta \in \mathcal{S}_1, \\ \text{hold on to his asset if } \Delta \in \mathcal{H}_1. \end{cases}$$
(2)

That is, he searches to sell asset 1 if $\Delta \in S_1$, and holds on to the asset if $\Delta \in \mathcal{H}_1$. An owner of asset 1 is indifferent between the two actions if his type is Δ_1^* . Moreover, investors face a delay in selling their asset 1. In the meantime, their types may change, and they may need to adjust their action accordingly. If an investor succeeds in selling his asset 1, he becomes a non-owner and faces the three choices described in equation (1).

An owner of asset 2 also has two choices: sell it or hold on to it. Define the following notations $S_2 \equiv [0, \Delta_2^*], \mathcal{H}_2 \equiv [\Delta_2^*, \overline{\Delta}]$. We will show later that this investor's optimal choice can be summarized as

$$\begin{cases} \text{ sell his asset if } \Delta \in \mathcal{S}_2, \\ \text{hold on to his asset if } \Delta \in \mathcal{H}_2. \end{cases}$$
(3)

That is, he sells asset 2 if $\Delta \in S_2$, and holds on to the asset if $\Delta \in \mathcal{H}_2$. An owner of asset 2 is indifferent between the two actions if his type is Δ_2^* . Note that since there is no search friction in market 2, investors can execute their transactions right away.

Due to the changes in Δ and executions of their trades, investors' types change over time. We now describe the evolution of the population sizes of each category of investors. Since we will focus on the steady-state equilibrium, we will omit the time subscript for the population size of each group of investors. For i = 1, 2, we use μ_i^s to denote the population size of the sellers for asset i, and use μ_i^b to denote the population size of the buyers for asset i. Similarly, we use μ_i^h , for i = 0, 1, 2, to denote the population sizes of the inactive investors who are non-owners, owners of asset 1, and owners of asset 2, respectively. Hence, there are seven groups of investors.

Figure 2 illustrates investors' migration across the seven groups. For sellers of asset 1, for example, the inflow to this group during the period [t, t + dt] is $\mu_1^h \kappa F(\Delta_1^*) dt$, since $\kappa F(\Delta_1^*)$ is the intensity for an inactive asset 1 holder to become a seller (i.e., his type becomes lower than Δ_1^*). The outflow from the group of asset-1 sellers has two components. First, during the period [t, t + dt], $\lambda \mu_1^b \mu_1^s dt$ investors succeed in selling their asset 1 and become inactive non-owners. Second, $\kappa \mu_1^s [1 - F(\Delta_1^*)] dt$ investors do not want to sell asset 1 any more because their types now become higher than Δ_1^* . In the steady state, the inflow equals the outflow:

$$\mu_1^h \kappa F(\Delta_1^*) = \lambda \mu_1^b \mu_1^s + \kappa \mu_1^s \left[1 - F(\Delta_1^*) \right].$$
(4)

Applying the same logic to the buyers of asset 1, inactive owners of asset 1, and inactive non-owners, we obtain the following:

$$\kappa\mu_0^h[F(\Delta_0^{**}) - F(\Delta_0^{*})] + \kappa\mu_2^h[F(\Delta_2^{*}) - F(\Delta_0^{*})] = \lambda\mu_1^b\mu_1^s + \kappa\mu_1^b[F(\Delta_0^{*}) + 1 - F(\Delta_0^{**})], (5)$$

$$\kappa \mu_1^s \left[1 - F(\Delta_1^*) \right] + \lambda \mu_1^b \mu_1^s = \kappa \mu_1^h F(\Delta_1^*), \tag{6}$$

$$\lambda \mu_1^b \mu_1^s + \kappa \left(\mu_1^b + \mu_2^h \right) F(\Delta_0^*) = \kappa \mu_0^h [1 - F(\Delta_0^*)].$$
(7)

Market 2 has no search friction, the measures of buyers and sellers are infinitesimal,

$$\mu_2^b = \kappa \left(\mu_0^h + \mu_1^b \right) \left[1 - F(\Delta_0^{**}) \right] dt \tag{8}$$

$$\mu_2^s = \kappa \mu_2^h F(\Delta_2^*) dt, \qquad (9)$$

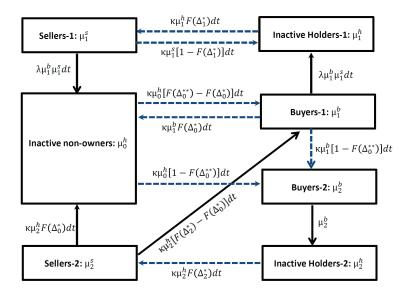


Figure 2: This plot illustrates each investor group's size and inflows and outflows. The black solid arrows denote the flows induced by trading, and the blue dash arrows denote the flows due to the changes in investors' types.

and during each instant [t, t + dt), the flow of buyers is equal to the flow of sellers

$$\left(\mu_0^h + \mu_1^b\right) \left[1 - F(\Delta_0^{**})\right] = \mu_2^h F(\Delta_2^*).$$
(10)

Finally, the investors in all groups add up to the total population:

$$\mu_1^h + \mu_1^s + \mu_1^b + \mu_2^h + \mu_2^s + \mu_2^b + \mu_0^h = N.$$
(11)

2.2 Value functions

For the case $\theta_{1t} = \theta_{2t} = 0$ (i.e., the investor is a non-owner), we use $V_1^b(\Delta)$, $V_2^b(\Delta)$, and $V_0^h(\Delta)$ to denote the investor's expected utility if he chooses to buy asset 2, to search to buy asset 1, and to stay inactive, respectively. For the case $\theta_{1t} = 1$ and $\theta_{2t} = 0$ (i.e., the investor is an owner of asset 1), we use $V_1^s(\Delta)$ and $V_1^h(\Delta)$ to denote the investor's expected utility if he searches to sell asset 1, and to keep asset 1, respectively. For the case $\theta_{1t} = 0$ and $\theta_{2t} = 1$ (i.e., the investor is an owner of asset 2), we use $V_2^s(\Delta)$ and $V_2^h(\Delta)$ to denote the investor's expected utility if he chooses to sell asset 2, and to keep asset 2, respectively. From the definition and the fact that these expected utilities are

time-invariant in the steady state, we obtain the following equations:

$$V_1^b(\Delta) = \frac{-\epsilon + \lambda \mu_1^s \left[V_1^h(\Delta) - P_1 \right] + \kappa \mathbf{E} \left[\max \left\{ V_1^b(\Delta'), V_2^b(\Delta'), V_0^h(\Delta') \right\} \right]}{\lambda \mu_1^s + \kappa + r}, \quad (12)$$

$$V_1^h(\Delta) = \frac{1 + \Delta + \kappa \mathbf{E} \left[\max \left\{ V_1^s(\Delta'), V_1^h(\Delta') \right\} \right]}{\kappa + r}, \tag{13}$$

$$V_1^s(\Delta) = \frac{1 + \Delta - \epsilon + \lambda \mu_1^b \max\{V_0^h(\Delta), V_2^b(\Delta)\} + \lambda \mu_1^b P_1 + \kappa \mathbf{E}\left[\max\{V_1^s(\Delta'), V_1^h(\Delta')\}\right]}{\lambda \mu_1^b + \kappa + r}, (14)$$

$$V_2^b(\Delta) = V_2^h(\Delta) - P_2, \tag{15}$$

$$V_2^s(\Delta) = \max\left\{V_0^h(\Delta), V_1^b(\Delta)\right\} + P_2, \tag{16}$$

$$V_2^h(\Delta) = \frac{1 + \Delta + \kappa \mathbf{E} \left[\max \left\{ V_2^s(\Delta'), V_2^h(\Delta') \right\} \right]}{\kappa + r}, \tag{17}$$

$$V_0^h(\Delta) = \frac{\kappa}{\kappa + r} \mathbf{E} \left[\max \left\{ V_1^b(\Delta'), V_2^b(\Delta'), V_0^h(\Delta') \right\} \right].$$
(18)

From the above equations, we immediately obtain the following.

Lemma 1 An investor's expected utility is more sensitive to P_2 than to $P_1: \frac{\partial V_2^b(\Delta)}{\partial P_2} = -1$ and $\frac{\partial V_1^b(\Delta)}{\partial P_1} = -\frac{\lambda \mu_1^s}{\lambda \mu_1^s + \kappa + r}$.

The intuition for this lemma is the following. The market for asset 2 is perfectly liquid, i.e., a buyer can pay P_2 to get asset 2 right away. Hence, holding everything else constant, a one-dollar drop in P_2 increases the investor's expected utility by one dollar. In contrast, a one-dollar drop in P_1 does not mean the investor gets a one-dollar benefit. This is because the market for asset 1 is illiquid, and the investor may not be able to benefit fully from the price drop. Due to the delay in searching, the investor can only enjoy the benefit in the future. Moreover, the investor may not be able to benefit at all if he cannot meet a seller before his Δ changes and his demand disappears. As a result, the investor's expected utility is less sensitive to P_1 . Note that this intuition is absent in the money-in-the-utility-function formulation, where the trading friction is not explicitly modeled and the notion of liquidity is captured by putting the liquid asset directly into investors' utility function. Hence, the sensitivity of the buyer's expected utility to price is still one-to-one: a one-dollar drop in price increases the expected utility by one dollar.

2.3 Equilibrium

The market for asset 2 is perfectly liquid, and its price is determined by its market-clearing condition. The price of asset 1 is determined by the interactions between buyers, whose Δ is in $[\Delta_0^*, \Delta_0^{**}]$, and sellers, whose Δ is in $[0, \Delta_1^*]$. We make the following simplifying assumption: Investors take P_1 as given and decide whether they want to buy, sell, or stay inactive. The price is determined such that the "most reluctant" buyer (investor- Δ_0^*) and the "most reluctant" seller (investor- Δ_1^*) split the surplus:

$$P_{1} = \frac{1}{2} \left[V_{1}^{s} \left(\Delta_{1}^{*} \right) - V_{0}^{h} \left(\Delta_{1}^{*} \right) \right] + \frac{1}{2} \left[V_{1}^{h} \left(\Delta_{0}^{*} \right) - V_{1}^{b} \left(\Delta_{0}^{*} \right) \right].$$
(19)

This assumption allows us to obtain the equilibrium in closed form. The surplussharing rule in (19) is not critical, and the results are similar if the bargaining power is allocated differently. However, the assumption that investors take P_1 as given reduces their strategy space. For example, if each buyer-seller pair can negotiate their own price when they meet, there would be a continuum of prices for asset 1. Our assumption rules out this feature so we can focus on our main analysis. However, the main insights in our paper do not rely on this simplifying assumption.²

Definition 1 A steady-state equilibrium consists of asset prices P_1 and P_2 , the cutoff points $(\Delta_0^*, \Delta_0^{**}, \Delta_1^*, \Delta_2^*)$, such that

- 1) the implied sizes of each group $(\mu_1^h, \mu_1^s, \mu_1^b, \mu_2^h, \mu_2^s, \mu_2^b, \mu_0^h)$ satisfy (4)-(11);
- 2) the choices implied by (1)-(3) and (12)-(18) are optimal for all investors;

²Specifically, we solved an alternative model in which when a buyer meets a seller in the market for asset 1, they bargain to share their surplus. Hence, the transaction price depends on the types of the buyer and the seller. In equilibrium, there is a continuum of prices for asset 1. Another complication of this alternative model is due to the endogenous distribution of investors' types. For example, relative to a low- Δ buyer, a high- Δ buyer is more likely to meet a seller with whom he can reach an agreement for a transaction. Consequently, in the steady state, there will be fewer high- Δ buyers. So, the equilibrium is the solution to a complex fixed-point problem where the distribution of investor types determines the intensity of matching, which in turn determines the distribution of investor types. Due to the extra complication in this equilibrium, we have to rely heavily on numerical analysis. It is reassuring that the main results in the current paper (e.g., Proposition 3) still hold in this alternative model. The simplifying assumption (19) leads to a closed-form expression for the equilibrium in our current model, and makes the intuition transparent. Details of the alternative model are available upon request.

3) both markets clear:

$$X_1 = \mu_1^h + \mu_1^s. (20)$$

$$X_2 = \mu_2^h. \tag{21}$$

The following proposition reports the results for the case where the search cost ϵ converges to 0. Our discussion will focus on this case, with the only exception in Section 2.6, where we analyze the impact of search cost on asset prices.

Proposition 1 When the search cost ϵ converges to 0, the steady-state equilibrium for the above economy is the following. The cutoff points are given by

$$\begin{array}{rcl} \Delta_0^* &=& \Delta_1^* = \Delta^*, \\ \\ \Delta_2^* &=& \Delta_0^{**} = \Delta^{**}, \end{array}$$

where

$$\Delta^* = F^{-1} \left(1 - \frac{X_1 + X_2}{N} \right), \tag{22}$$

$$\Delta^{**} = F^{-1} \left(1 - \frac{X_2}{N - X_1} \right).$$
(23)

The population sizes for each group are given by

$$\mu_1^s = \mu_1^b = \mu_1, \tag{24}$$

$$\mu_1^h = X_1 - \mu_1, \tag{25}$$

$$\mu_0^h = N - X_2 - X_1 - \mu_1, \tag{26}$$

$$\mu_2^h = X_2, \tag{27}$$

$$\mu_2^b = \kappa X_2 \left(1 - \frac{X_2}{N - X_1} \right) dt \tag{28}$$

$$\mu_2^s = \kappa X_2 \left(1 - \frac{X_2}{N - X_1} \right) dt, \qquad (29)$$

where

$$\mu_1 \equiv \sqrt{\left(\frac{\kappa}{2\lambda}\right)^2 + \frac{\kappa X_1}{\lambda} \left(1 - \frac{X_1 + X_2}{N}\right)} - \frac{\kappa}{2\lambda}.$$
(30)

The asset prices are given by

$$P_{1} = \frac{1+\Delta^{*}}{r} + \frac{\kappa}{r} \frac{\int_{\Delta^{*}}^{\Delta^{**}} [1-F(\Delta)] d\Delta}{\lambda\mu_{1}+\kappa+r} - \frac{\kappa}{r} \frac{\int_{0}^{\Delta^{*}} F(\Delta) d\Delta}{\lambda\mu_{1}+\kappa+r}, \qquad (31)$$

$$P_2 = \frac{1 + \Delta^{**}}{r} - \frac{\lambda \mu_1}{\lambda \mu_1 + \kappa + r} \frac{\Delta^{**} - \Delta^*}{r}.$$
(32)

This proposition shows that, when the search cost ϵ goes to 0, the four cutoff points collapse into two: Δ^* and Δ^{**} . A non-owner with a type Δ^* is indifferent from buying asset 1 and not buying any asset. A holder of asset 1 with a type Δ^* is indifferent between holding the asset and selling it. Similarly, a non-owner with a type Δ^{**} is indifferent from buying asset 1 and buying asset 2; a holder of asset 2 with a type Δ^{**} is indifferent between holding the asset and selling it. Equations (24)–(29) characterize the population size of each group of investors. In particular, equation (24) shows that the buyers and sellers for asset 1 have the same population size. Moreover, since there is no delay in trading asset 2, at each point in time, the groups of investors who need to buy or sell asset 2 (i.e., μ_2^b and μ_2^s) are infinitesimal, as shown in equations (28) and (29). Hence, virtually all the supply of asset 2 is held by inactive holders, as shown in equation (27).

Equation (31) shows that asset 1's price has three components. The first term, $\frac{1+\Delta^*}{r}$, is the marginal investor's present value of the cash flow and convenience from the asset. The second term reflects the liquidity impact from the buyers, whose types range from Δ^* to Δ^{**} . They are eager to get the asset, and this pushes up P_1 . On the other hand, the trading friction makes sellers, whose types range from 0 to Δ^* , willing to sell at a low price. This effect is captured by the third term. When the search friction disappears, i.e., λ goes to infinity, the last two terms converge to 0 and P_1 converges to $\frac{1+\Delta^*}{r}$.

The price of asset 2 is in equation (32). The first term, $\frac{1+\Delta^{**}}{r}$, is the marginal investor's present value of the cash flow and convenience from the asset. The second term reflects the discount due to the investors' outside option of buying asset 1. Asset 1 is cheaper, but one has to face a delay in the transaction. The higher the search friction, the less valuable the outside option of buying asset 1 is. When the search friction goes to infinity (i.e., λ goes to 0), the outside option value goes to 0 and the second term becomes 0. On

the other hand, when the search friction disappears, i.e., λ goes to infinity, P_2 converges to $\frac{1+\Delta^*}{r}$. That is, when the search friction disappears, the two assets become the same and have the same price. These results immediately lead to the following proposition.

Proposition 2 The effect of the search friction on asset prices is as follows:

$$\begin{split} \frac{\partial P_1}{\partial \lambda} &< 0 \ \textit{if} \ \Delta^{**} - \Delta^* > \int_0^{\Delta^{**}} F\left(\Delta\right) d\Delta, \\ \frac{\partial P_1}{\partial \lambda} &> 0 \ \textit{if} \ \Delta^{**} - \Delta^* < \int_0^{\Delta^{**}} F\left(\Delta\right) d\Delta, \\ \frac{\partial P_2}{\partial \lambda} &< 0. \end{split}$$

When the search technology in market 1 improves, its effect on P_1 depends on the tradeoff between buyers' impact and sellers' impact, which are captured by the second and third terms in equation (31). Note that the condition $\Delta^{**} - \Delta^* > \int_0^{\Delta^{**}} F(\Delta) d\Delta$ is equivalent to the second term being larger than the third term, that is, buyers' impact dominates. In this case, due to the search friction, buyers push up P_1 . Hence, when the search technology improves, this effect weakens and P_1 decreases. Similarly, in the other case, $\Delta^{**} - \Delta^* < \int_0^{\Delta^{**}} F(\Delta) d\Delta$, sellers' impact dominates and P_1 increases when the search technology improves. Finally, when the search technology improves, it increases asset 2 buyers' outside option value, since they can more easily obtain asset 1. This reduces the comparative advantage of asset 2 and so reduces P_2 .

2.4 The liquidity premium

Since assets 1 and 2 have identical cash flows, the price difference, $P_2 - P_1$, reflects the liquidity premium. From (31) and (32), the liquidity premium is given by

$$LP = \frac{\Delta^{**} - \Delta^* + \frac{\kappa}{r} \int_0^{\Delta^{**}} F(\Delta) \, d\Delta}{\lambda \mu_1 + \kappa + r}.$$
(33)

The above expression immediately shows that the liquidity premium is always positive and decreases when the search friction decreases (i.e., when λ increases). As λ goes to infinity, the friction in market 1 disappears, and the liquidity premium converges to 0. Another observation from (33) is that the liquidity premium depends on not only the marginal investor's liquidity preference Δ^{**} , but also the distribution of all investors' preferences $F(\cdot)$. In particular, the liquidity premium is increasing in Δ^{**} but decreasing in Δ^* . Intuitively, investor Δ^{**} is the marginal investor who is indifferent between buying assets 1 and 2. He can pay P_2 to obtain asset 2 right away. Asset 1 is cheaper, but he has to face a delay in the transaction. In the meantime, he is giving up his convenience Δ^{**} . The investor is indifferent about the two assets if the price difference (i.e., the liquidity premium) is the same as the present value of the convenience that the marginal investor expects to lose during his search. Hence, the liquidity premium increases in Δ^{**} .

It is less obvious that the liquidity premium also depends on Δ^* . The intuition is the following. Suppose Δ^* decreases. This reduces P_1 since the type- Δ^* investor is the marginal investor between buying asset 1 and not buying any asset. How does P_2 respond to the drop in P_1 ? For investor- Δ^{**} to be indifferent between assets 1 and 2, P_2 has to decrease. If P_1 drops by one dollar, how much should P_2 decrease to keep investor- Δ^{**} indifferent? The answer is *less* than one dollar. The reason is that, as noted in Lemma 1, an investor's expected utility is more sensitive to P_2 than to P_1 . That is, after a one-dollar drop in P_1 , it takes a smaller drop in P_2 to keep the investor indifferent between the two assets. Therefore, a decrease in Δ^* increases the liquidity premium. The above result naturally leads to the following proposition.

Proposition 3 The liquidity premium decreases in X_2 (i.e., $\frac{\partial LP}{\partial X_2} < 0$) if

$$\frac{1}{f\left(\Delta^{*}\right)} + \frac{\lambda\kappa X_{1}\left[\Delta^{**} - \Delta^{*} + \frac{\kappa}{r}\int_{0}^{\Delta^{**}}F\left(\Delta\right)d\Delta\right]}{\left(2\lambda\mu_{1} + \kappa\right)\left(\lambda\mu_{1} + \kappa + r\right)} < \frac{N\left(1 + \frac{\kappa}{r}F(\Delta^{**})\right)}{N - X_{1}}\frac{1}{f\left(\Delta^{**}\right)}, \quad (34)$$

but increases in X_2 (i.e., $\frac{\partial LP}{\partial X_2} > 0$) if

$$\frac{1}{f\left(\Delta^{*}\right)} + \frac{\lambda\kappa X_{1}\left[\Delta^{**} - \Delta^{*} + \frac{\kappa}{r}\int_{0}^{\Delta^{**}}F\left(\Delta\right)d\Delta\right]}{\left(2\lambda\mu_{1} + \kappa\right)\left(\lambda\mu_{1} + \kappa + r\right)} > \frac{N\left(1 + \frac{\kappa}{r}F(\Delta^{**})\right)}{N - X_{1}}\frac{1}{f\left(\Delta^{**}\right)}.$$
 (35)

This proposition shows that the supply of asset 2 may increase or decrease the liquidity premium, depending on the distribution of the investors' liquidity preferences. Intuitively, since an increase in X_2 attracts more investors with high Δ , it pushes down both Δ^* and Δ^{**} . That is, the increase in X_2 has two effects. First, it decreases Δ^{**} and so decreases the premium. Second, it decreases Δ^* and so increases the liquidity premium. The strength of the two effects depends on the sensitivity of Δ^* and Δ^{**} to X_2 . From (22) and (23), we have

$$\frac{\partial \Delta^*}{\partial X_2} = -\frac{1}{Nf(\Delta^*)},$$

$$\frac{\partial \Delta^{**}}{\partial X_2} = -\frac{1}{(N-X_1) f(\Delta^{**})}.$$

So, the strength of the two effects is decreasing in $f(\Delta^*)$ and $f(\Delta^{**})$, respectively.

Intuitively, a higher $f(\Delta^{**})$ means that there are more investors whose types are around Δ^{**} . Hence, an increase in X_2 pushes down Δ^{**} less, and so the first effect (i.e., the effect through Δ^{**}) is weaker. Similarly, the strength of the second effect is weaker if $f(\Delta^*)$ is larger. This is illustrated in Figure 1. Panel A reflects condition (34): $f(\Delta^*)$ is high relative to $f(\Delta^{**})$. Hence, the first effect (i.e., the effect through Δ^{**}) dominates and the supply of asset 2 decreases the liquidity premium. Similarly, under condition (35), as illustrated in Panel B, $f(\Delta^{**})$ is high relative to $f(\Delta^*)$. The second effect (i.e., the effect through Δ^*) dominates and an increase in X_2 increases the liquidity premium.

To better illustrate the result in Proposition 3, and also demonstrate that conditions (34) and (35) are both attainable, we parameterize the density function $f(\cdot)$ as

$$f\left(\Delta\right) = a\Delta^{a-1},\tag{36}$$

for $\Delta \in (0, 1)$, where a is a constant and a > 0. The case a = 1 corresponds the uniform distribution. When a increases, the slope of $f(\cdot)$ increases. So, a small a corresponds to the case in Panel A of Figure 1, and a large a represents the case in Panel B.

Corollary 1 For the distribution in (36), $\frac{\partial LP}{\partial X_2} < 0$ if $a < \hat{a}$, and $\frac{\partial LP}{\partial X_2} > 0$ if $a > \hat{a}$, where \hat{a} is a constant and given by equation (78) in the Appendix.

In the uniform distribution case, i.e., a = 1, the liquidity premium is decreasing in X_2 ,

since we can see from the Appendix that the constant \hat{a} is larger than 2. The corollary shows that the liquidity premium becomes increasing in X_2 only when the slope of $f(\cdot)$ is sufficiently large, i.e., $a > \hat{a}$, as illustrated in Panel B of Figure 1.

The empirical evidence in Krishnamurthy and Vissing-Jorgensen (2012) suggests that the supply of Treasury securities decreases their premium. This is consistent with the implication from the case $a < \hat{a}$ or Panel A in Figure 1. That is, the liquidity preference among investors is such that many investors have a modest convenience (i.e., Δ), while some other investors have large Δ . One can think of these investors with large Δ as banks, which can use Treasury securities as collateral to issue checking accounts, or hedge funds that use Treasury securities as collateral for their derivative positions. Normal investors, however, do not benefit as much from the liquidity and safety in Treasury securities.

The case where $a > \hat{a}$ (i.e., Panel B in Figure 1) may be relevant for some other occasions. For example, if one interprets asset 1 as junk bonds and asset 2 as bonds with investment grade and above, then most investors hold asset 2 for its liquidity and safety, and only a small fraction of investors hold junk bonds. Hence, $f(\Delta^*)$ is small relative to $f(\Delta^{**})$, as in Panel B. In this case, the novel prediction from our model is that when Treasury supply increases, the spread between junk bonds and investment-grade bonds should go up.

2.5 Trading needs and asset prices

How do investors' trading needs affect the asset prices and liquidity premium? In the model, investors' trading needs are summarized by κ . The higher κ is, the more frequently each investor's type changes, and hence the stronger the trading need. From Proposition 1, we obtain the following.

Proposition 4

$$\frac{\partial P_1}{\partial \kappa} \begin{cases} > 0 & \text{if } \Delta^{**} - \Delta^* < \int_0^{\Delta^{**}} F\left(\Delta\right) d\Delta \\ < 0 & \text{if } \Delta^{**} - \Delta^* > \int_0^{\Delta^{**}} F\left(\Delta\right) d\Delta \\ \frac{\partial P_2}{\partial \kappa} \begin{cases} < 0 & \text{if } \kappa < \kappa^*, \\ > 0 & \text{if } \kappa > \kappa^*, \end{cases} \end{cases}$$

where

$$\kappa^* \equiv \frac{r}{1 + \sqrt{\frac{rN}{\lambda X_1(N - X_1 - X_2)}}}.$$

This proposition shows that the impact of trading need on P_1 depends on the impacts of the buyers and sellers in market 1. As noted in Proposition 2, $\Delta^{**} - \Delta^* < \int_0^{\Delta^{**}} F(\Delta) d\Delta$ implies that the buyers' impact dominates. In this case, more trading need increases P_1 . Similarly, if the sellers' impact dominates, i.e., $\Delta^{**} - \Delta^* > \int_0^{\Delta^{**}} F(\Delta) d\Delta$, more trading need decreases P_1 .

The effect of κ on P_2 is more subtle. When κ increases, it has two effects. First, it means more investors search in market 1, making it more liquid. This reduces asset 2's advantage and decreases P_2 . Second, a higher κ also means that investors expect a shorter holding period. This makes the delay in trading asset 1 even less appealing, and hence increases P_2 . When κ is smaller than κ^* , the first effect dominates and $\frac{\partial P_2}{\partial \kappa} < 0$. In fact, when κ goes to 0, both μ_1^s and μ_1^b go to 0, that is, market 1 becomes completely illiquid and $\frac{\partial P_2}{\partial \kappa}$ converges to $-\infty$. On the other hand, when $\kappa > \kappa^*$, investors expect to hold an asset only for a short period of time. This makes the delay in market 1 less tolerable. Hence, the second effect dominates and $\frac{\partial P_2}{\partial \kappa} > 0$. Taken together, it is easy to see that the effect of κ on the liquidity premium is mixed and depends on the relative strength of the four effects discussed above.

2.6 Search cost and asset prices

This section examines the effect of search cost ϵ on asset prices. In particular, we construct the equilibrium in Proposition 1 for the case with a search cost ϵ . The following proposition reports the impact of the search cost.

Proposition 5 When ϵ is sufficiently small, $\frac{\partial P_2}{\partial \epsilon} > 0$, the sign of $\frac{\partial P_1}{\partial \epsilon}$ is ambiguous, and $\frac{\partial LP}{\partial \epsilon} > 0$.

The effect of search cost on P_2 is intuitive. A higher search cost makes it more costly to trade asset 1. This makes asset 2 more appealing and so increases P_2 . The effect on P_1 is more subtle. Since both parties have to incur cost when searching, both want the price to move in the direction of their favor to cover the search cost. Sellers want to increase the price, while buyers want to decrease the price. So the overall impact is mixed and depends on the relative strength of the two effects. Finally, although the search cost has a mixed impact on P_1 , the liquidity premium is increasing in the search cost.

2.7 Welfare

This section endogenizes the investment in the search technology, and analyzes the welfare implications. In particular, we specify the cost of investing in the search technology and the corresponding matching function as the following. Investor *i* has to pay $\Gamma(\lambda_i)$ to obtain a search technology λ_i , where $\Gamma(\cdot)$ is continuous, differentiable, increasing, and convex, with $\Gamma(0) = 0$, $\Gamma'(\infty) = \infty$. For simplicity, the cost $\Gamma(\lambda_i)$ is paid at t = 0 before the investor knows his type, and there is no further cost to maintain the technology and investors cannot make adjustments to their technology after t = 0. Suppose investor *i* is a buyer in market 1. Let $\bar{\lambda}$ denote the average technology chosen by sellers. Then, during [t, t + dt) this buyer meets a seller with a probability $[\alpha\lambda_i + (1 - \alpha)\bar{\lambda}] \mu_1^s dt$. That is, the matching intensity is a linear combination of the buyer's technology λ_i and the average technology of all sellers $\bar{\lambda}$. Similarly, suppose that investor *i* is a seller in market 1 and that $\bar{\lambda}$ is buyers' average technology. Then, during [t, t+dt) this seller meets a buyer with a probability $[\alpha\lambda_i + (1 - \alpha)\bar{\lambda}] \mu_1^b dt$.

An investor's objective function is

$$\max_{\lambda_i} \mathbf{E}[V(\Delta)] - \Gamma(\lambda_i) \tag{37}$$

where $\mathbf{E}[V(\Delta)]$ is an investor's expected value function across states in the steady states. We consider a symmetric equilibrium, in which all investors choose the same level of technology. One degenerate equilibrium is that all investors choose not to invest in their search technology at all and the market for asset 1 is shut down. In the following, we focus on the more interesting equilibrium where investors choose to invest, and denote this decentralized choice as λ^d . As a comparison, we also analyze the choice of a central planner, who chooses the technology investment for all investors to maximize

$$\max_{\lambda} \mathbf{E}[V(\Delta)] - \Gamma(\lambda). \tag{38}$$

We denote this centralized choice as λ^c . The difference between (37) and (38) is that when an investor makes a decentralized decision in (37), he takes other investors' choice $\bar{\lambda}$ and the population distribution (e.g., μ_1^b and μ_1^s) as given. In (38), however, the central planner internalizes the consequences of investors' decisions. The following proposition compares the investment choices across the two cases.

Proposition 6 There are unique solutions λ^d and λ^c to (37) and (38), respectively. If $\alpha \leq \frac{1}{2}$, decentralized decisions lead to underinvest, i.e., $\lambda^d < \lambda^c$. If $\alpha > \frac{1}{2}$, decentralized decisions may lead to over- or underinvestment.

There are two externalities in this economy. First, an investor's investment in his technology also benefits his potential future trading partners. This positive externality leads to a free-riding problem, and hence underinvestment relative to the first best. Second, as the search technology improves, more investors' trading needs get matched, and hence fewer investors are left searching in the market, reducing the marginal benefit of searching for all investors. This negative externality leads to overinvestment.

The strength of the first externality is determined by α . The smaller the α , the stronger the externality. The proposition shows that in the case of $\alpha \leq \frac{1}{2}$, the free-riding problem always dominates and leads to underinvestment relative to the central planning case. In the case of $\alpha > \frac{1}{2}$, however, the second externality may dominate. In particular, Panel A of Figure 3 plots the sensitivity of the population size to the search technology, $-\partial \mu_1^b/\partial \lambda$, against κ . It shows that this sensitivity is the strongest when κ is in the intermediate region. This is the region where the second externality is the strongest. Hence, as shown in Panel B, in the intermediate region for κ , we have $\lambda^d > \lambda^c$, i.e., investors overinvest relative to a central planner in this region. That is, decentralized

decisions lead to underinvestment in the matching technology in markets where investors expect to trade very infrequently or very frequently, but lead to overinvestment in markets where the trading frequency is intermediate.

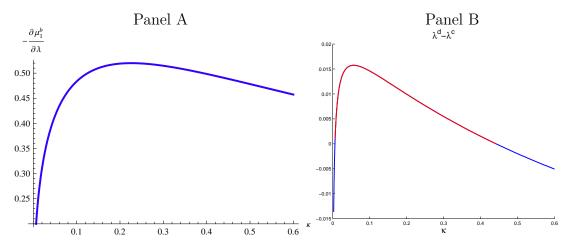


Figure 3: Panel A plots $-\partial \mu_1^b / \partial \lambda$, against κ . Panel B plots $\lambda^d - \lambda^c$, against κ . Parameters for both panels: $X_1 = 10, X_2 = 10, N = 22$. Other parameters for Panel B: $\alpha = 0.7, r = 0.02, \overline{\Delta} = 1, \Gamma(\lambda) = 0.1\lambda^4$.

2.8 The safety premium

The analysis so far has focused on the liquidity premium. We now move on to analyze the safety premium. In particular, we modify the model by introducing a default risk to asset 1. Specifically, asset 1 pays a constant cash flow of \$1 per unit of time, until default, which has an intensity of π . That is, during [t, t + dt), a fraction πdt of asset-1 holders lose their holdings in asset 1, while the remaining asset-1 holders are intact. If default happens to an investor who is trying to sell his asset 1, he becomes an inactive non-owner. Alternatively, if an investor is an inactive holder of asset 1 when default happens to his holding, he then chooses his optimal strategy (buy asset 1, buy asset 2, or stay inactive) according to his current type Δ .

To keep the steady state stable, we assume that $X_1 \pi dt$ units of asset 1 are issued to market 1 during [t, t + dt), so that the total amount of asset 1 outstanding remains a constant over time. The sellers of the newly issued asset 1 are treated the same as other sellers in market 1. The only difference is that the sellers of newly issued securities leave the economy after they sell their assets. The steady-state equilibrium is defined analogously to that in Definition 1, and is characterized in the following proposition.

Proposition 7 When the search cost ϵ goes to 0, the steady-state equilibrium is given by

$$P_1 = \frac{1+\Delta^{\dagger}}{\pi+r} + \frac{\kappa}{\pi+r} \frac{\Delta^{\dagger\dagger} - \Delta^{\dagger} - \int_0^{\Delta^{\dagger}} F(\Delta) d\Delta}{\lambda \mu_1^b + \kappa + \pi + r},$$
(39)

$$P_2 = \frac{1 + \Delta^{\dagger\dagger}}{r} - \frac{\lambda \mu_1^b}{\lambda \mu_1^b + \kappa + \pi + r} \frac{\Delta^{\dagger\dagger} - \Delta^{\dagger}}{r}, \qquad (40)$$

where μ_1^b is the solution to

$$\frac{1}{\kappa} \left(\mu_1^b + \frac{\kappa + \pi}{\lambda} \right) \left[\frac{\lambda \mu_1^b + \pi}{X_1} - \frac{\pi}{\mu_1^b} \right] = 1 - \frac{\frac{1}{\pi + \kappa} \lambda \left(\mu_1^b \right)^2 + \mu_1^b + X_2}{N - \frac{\kappa}{\pi + \kappa} \frac{\lambda \mu_1^b}{\lambda \mu_1^b + \pi} X_1},\tag{41}$$

and

$$F\left(\Delta^{\dagger\dagger}\right) = 1 - \frac{X_2}{N - \frac{\kappa}{\pi + \kappa} \frac{\lambda \mu_1^b}{\lambda \mu_1^b + \pi} X_1},$$

$$F(\Delta^{\dagger}) = \frac{1}{\kappa} \left(\mu_1^b + \frac{\kappa + \pi}{\lambda}\right) \left(\frac{\lambda \mu_1^b + \pi}{X_1} - \frac{\pi}{\mu_1^b}\right)$$

$$\mu_1^s = \mu_1^b - \frac{\pi X_1}{\lambda \mu_1^b + \pi},$$

$$\mu_1^h = X_1 - \mu_1^b,$$

$$\mu_0^h = N - X_2 - \frac{\lambda \mu_1^b}{\lambda \mu_1^b + \pi} X_1 - \mu_1^b.$$

The equilibrium shares many similar properties to those in Proposition 1. For example, similar to the two cutoff points in the baseline model, we now have two cutoff points Δ^{\dagger} and $\Delta^{\dagger\dagger}$. Investor- Δ^{\dagger} is indifferent between searching to buy asset 1 and staying inactive, and investor- $\Delta^{\dagger\dagger}$ is indifferent between searching to buy asset 1 and buying asset 2. The price of asset 1 is determined by the valuation of the marginal investor Δ^{\dagger} (i.e., $\frac{1+\Delta^{\dagger}}{\pi+r}$) and the illiquidity effect from the buyers and sellers (i.e., the last term in equation (39)). The price of asset 2 is determined by its marginal investor's valuation $\frac{1+\Delta^{\dagger\dagger}}{r}$, and the discount due to the investor's outside option of buying asset 1 (i.e., the last term in equation (40)). When the search friction disappears, i.e., λ goes to infinity, asset 1 becomes perfectly liquid and its price P_1 converges to $\frac{1+\Delta^*}{\pi+r}$, and P_2 converges to $\frac{1+\Delta^*}{r}$.

The price difference, $P_2 - P_1$, is due to the better liquidity and safety of asset 2. To isolate the impact from safety, we define the safety premium as

$$SP \equiv \lim_{\pi \to 0} P_1 - P_1,$$

where $\lim_{\pi\to 0} P_1$ is the limit of the price of asset 1 when the default intensity converges to 0. One can think of $\lim_{\pi\to 0} P_1$ as the price of an asset that is as liquid as asset 1, but as safe as asset 2. Hence, SP reflects the safety premium that asset 2 commands. The following proposition characterizes the properties of the safety premium.

Proposition 8 If λ is sufficiently large, the safety premium decreases with the supply of asset 2, $\frac{\partial SP}{\partial X_2} < 0$, and this impact is stronger when the default intensity is higher, $\frac{\partial^2 SP}{\partial X_2 \partial \pi} < 0$.

Due to the default risk, the expected cash flow from asset 1 is lower. So, it is not surprising that there is a safety premium. However, the above proposition shows that the safety premium is related to the supply of asset 2. Intuitively, in the absence of default, the marginal investor of asset 1 enjoys a convenience yield of Δ^{\dagger} . The default risk, however, means that he can get only a fraction of it in expectation. That is, the safety premium reflects a fraction of the convenience yield Δ^{\dagger} that is expected to be wiped out by default. Hence, the safety premium increases in Δ^{\dagger} . When the supply of asset 2 increases, it attracts more investors with high types, and so reduces Δ^{\dagger} and the safety premium. Moreover, when the default intensity π is higher, the safety premium reflects a larger fraction of the convenience yields Δ^{\dagger} , and hence is more sensitive to Δ^{\dagger} . Therefore, the effect of supply of asset 2 on the safety premium is stronger.

3 Conclusion

We have analyzed a micro-founded model of the safety and liquidity premium. Relative to the reduced-form money-in-the-utility-function approach, our model explicitly examines investors' trading needs and trading frictions. One new insight from our approach is that the marginal investor's preference for safety and liquidity is no longer enough in determining the premium. Instead, the distribution of all investors' preferences plays a direct role. The model implies that an increase in the supply of Treasury securities decreases the credit spread of investment-grade bonds, but increases the spread between junk bonds and investment-grade bonds. Our analysis highlights the importance of explicitly modeling trading frictions. This is parallel to the point stressed in the classical search-theoretical model of Kiyotaki and Wright (1989), which emphasizes the importance of explicitly modeling the frictions that render money essential.

Appendix

Proof of Propositions 1–5

Step I. Non-owner's optimal strategy. Equation (18) implies that $V_0^h(\Delta)$ is a constant for all Δ . We denote it by $U \equiv V_0^h(\Delta)$. Differentiating (15) and (12), we obtain

$$\frac{dV_2^b\left(\Delta\right)}{d\Delta} = \frac{dV_2^h\left(\Delta\right)}{d\Delta} = \frac{1}{\kappa + r},\tag{42}$$

$$\frac{dV_1^b\left(\Delta\right)}{d\Delta} = \frac{\lambda\mu_1^s}{\lambda\mu_1^s + \kappa + r} \frac{dV_1^h\left(\Delta\right)}{d\Delta} = \frac{\lambda\mu_1^s}{\lambda\mu_1^s + \kappa + r} \frac{1}{\kappa + r}.$$
(43)

Hence, $V_2^b(\Delta)$ and $V_1^b(\Delta)$ are linear in Δ and $\frac{dV_2^b(\Delta)}{d\Delta} > \frac{dV_1^b(\Delta)}{d\Delta} > 0 = \frac{dV_0^h(\Delta)}{d\Delta}$, for any Δ . We thus conjecture that there exist two cutoff points, Δ_0^* and Δ_0^{**} , such that

$$\max\{V_0^h(\Delta), V_1^b(\Delta), V_2^b(\Delta)\} = \begin{cases} U, \text{ if } \Delta \in [0, \Delta_0^*), \\ V_1^b(\Delta), \text{ if } \Delta \in [\Delta_0^*, \Delta_0^{**}], \\ V_2^b(\Delta), \text{ if } \Delta \in (\Delta_0^{**}, \overline{\Delta}], \end{cases}$$
(44)

$$V_1^b(\Delta_0^*) = V_0^h(\Delta_0^*) = U,$$
(45)

$$V_1^b(\Delta_0^{**}) = V_2^b(\Delta_0^{**}).$$
(46)

From (45) and (46), we can write $V_{1}^{b}(\Delta)$ and $V_{2}^{b}(\Delta)$ as

$$V_1^b(\Delta) = V_1^b(\Delta_0^*) + \frac{\lambda\mu_1^s}{\lambda\mu_1^s + \kappa + r} \frac{\Delta - \Delta_0^*}{\kappa + r} = U + \frac{\lambda\mu_1^s}{\lambda\mu_1^s + \kappa + r} \frac{\Delta - \Delta_0^*}{\kappa + r}, \quad (47)$$

$$V_{2}^{b}(\Delta) = V_{2}^{b}(\Delta_{0}^{**}) + \frac{\Delta - \Delta_{0}^{**}}{\kappa + r} = U + \frac{\lambda \mu_{1}^{s}}{\lambda \mu_{1}^{s} + \kappa + r} \frac{\Delta_{0}^{**} - \Delta_{0}^{*}}{\kappa + r} + \frac{\Delta - \Delta_{0}^{**}}{\kappa + r}, \quad (48)$$

where have used $V_1^b(\Delta_0^*) = U$ in (47) and $V_2^b(\Delta_0^{**}) = U + \frac{\lambda \mu_1^s}{\lambda \mu_1^s + \kappa + r} \frac{\Delta_0^{**} - \Delta_0^s}{\kappa + r}$ in (48).

From (18) and the optimal strategy specified in (44), we have

$$U = \frac{\kappa}{\kappa + r} \left[\int_0^{\Delta_0^*} U dF\left(\Delta\right) + \int_{\Delta_0^*}^{\Delta_0^{**}} V_1^b\left(\Delta\right) dF\left(\Delta\right) + \int_{\Delta_0^{**}}^{\overline{\Delta}} V_2^b\left(\Delta\right) dF\left(\Delta\right) \right].$$

Substituting (47) and (48) into the above equation and rearranging, we obtain

$$U = \frac{\kappa}{r} \left[\frac{\lambda \mu_1^s}{\lambda \mu_1^s + \kappa + r} \frac{\int_{\Delta_0^*}^{\Delta_0^{**}} \left[1 - F\left(\Delta\right) \right] d\Delta}{\kappa + r} + \frac{\int_{\Delta_0^{**}}^{\overline{\Delta}} \left[1 - F\left(\Delta\right) \right] d\Delta}{\kappa + r} \right].$$
(49)

Step II. Asset 2 owner's optimal strategy. Differentiating (17), we obtain

$$\frac{dV_2^h\left(\Delta\right)}{d\Delta} = \frac{1}{\kappa + r}.$$
(50)

Equations (16) and (44) imply that

$$V_2^s(\Delta) = \begin{cases} U + P_2, \text{ if } \Delta < \Delta_0^*, \\ U + P_2 + \frac{\lambda \mu_1^s}{\lambda \mu_1^s + \kappa + r} \frac{\Delta - \Delta_0^*}{\kappa + r}, \text{ if } \Delta \ge \Delta_0^*. \end{cases}$$
(51)

Since the slope of $V_2^h(\Delta)$ is larger than that of $V_2^s(\Delta)$ for all Δ , we conjecture that there exists a cutoff point Δ_2^* such that

$$\max\{V_2^s(\Delta), V_2^h(\Delta)\} = \begin{cases} V_2^s(\Delta), \text{ if } \Delta < \Delta_2^*, \\ V_2^h(\Delta), \text{ if } \Delta \ge \Delta_2^*, \end{cases}$$
(52)

$$V_2^s(\Delta_2^*) = V_2^h(\Delta_2^*).$$
 (53)

We have the following chain of equalities:

$$U + \frac{\lambda \mu_1^s}{\lambda \mu_1^s + \kappa + r} \frac{\Delta_0^{**} - \Delta_0^*}{\kappa + r} \stackrel{(a)}{=} V_1^b \left(\Delta_0^{**} \right) \stackrel{(b)}{=} V_2^b \left(\Delta_0^{**} \right) \stackrel{(c)}{=} V_2^h \left(\Delta_0^{**} \right) - P_2$$

$$\stackrel{(d)}{=} \frac{1 + \Delta_0^{**} + \kappa \mathbf{E} \left[\max \left\{ V_2^s \left(\Delta' \right), V_2^h \left(\Delta' \right) \right\} \right]}{\kappa + r} - P_2,$$

where (a) is due to (47), (b) is due to (46), (c) is due to (15), and (d) is due to (17). Rearranging, we have

$$U + P_2 = \frac{1 + \Delta_0^{**} + \kappa \mathbf{E} \left[\max \left\{ V_2^s \left(\Delta' \right), V_2^h \left(\Delta' \right) \right\} \right]}{\kappa + r} - \frac{\lambda \mu_1^s}{\lambda \mu_1^s + \kappa + r} \frac{\Delta_0^{**} - \Delta_0^*}{\kappa + r}.$$
 (54)

It is easy to verify that $\Delta_2^* > \Delta_0^*$. Hence, equation (51) implies

$$V_2^s\left(\Delta_2^*\right) = U + P_2 + \frac{\lambda\mu_1^s}{\lambda\mu_1^s + \kappa + r} \frac{\Delta_2^* - \Delta_0^*}{\kappa + r}.$$

The above equation, (17), and (53) imply

$$U + P_2 = \frac{1 + \Delta_2^* + \kappa \mathbf{E} \left[\max \left\{ V_2^s \left(\Delta' \right), V_2^h \left(\Delta' \right) \right\} \right]}{\kappa + r} - \frac{\lambda \mu_1^s}{\lambda \mu_1^s + \kappa + r} \frac{\Delta_2^* - \Delta_0^*}{\kappa + r}.$$
 (55)

From equations (54) and (55) we have $\Delta_2^* = \Delta_0^{**}$.

Step III. Asset 1 owner's optimal strategy. Differentiating (13) and (14), we obtain

$$\frac{dV_1^h\left(\Delta\right)}{d\Delta} = \frac{1}{\kappa + r}.$$
(56)

$$\frac{dV_1^s\left(\Delta\right)}{d\Delta} = \begin{cases} \frac{1}{\lambda\mu_1^b + \kappa + r}, \text{ if } \Delta < \widehat{\Delta}_0, \\ \frac{1}{\kappa + r}, \text{ if } \Delta > \widehat{\Delta}_0, \end{cases}$$
(57)

where $\widehat{\Delta}_0 = \frac{\lambda \mu_1^s \Delta_0^* + (\kappa + r) \Delta_0^{**}}{\lambda \mu_1^s + \kappa + r} \in (\Delta_0^*, \Delta_0^{**}).$

The slope of $V_1^s(\Delta)$ and $V_1^h(\Delta)$ are the same for the region $\Delta > \widehat{\Delta}_0$. We must have $V_1^s(\widehat{\Delta}_0) \leq V_1^h(\widehat{\Delta}_0)$, because otherwise it implies $V_1^s(\Delta) > V_1^h(\Delta)$ for all Δ , i.e., no investors want to hold asset 1. Hence, there should be a cutoff point Δ_1^* , such that $\Delta_1^* \leq \widehat{\Delta}_0$ and

$$\max\{V_1^s\left(\Delta\right), V_1^h\left(\Delta\right)\} = \begin{cases} V_1^s\left(\Delta\right), \text{ if } \Delta < \Delta_1^*, \\ V_1^h\left(\Delta\right), \text{ if } \Delta \ge \Delta_1^*, \end{cases}$$
(58)

$$V_1^s(\Delta_1^*) = V_1^h(\Delta_1^*).$$
(59)

From (57), we obtain

$$V_1^s(\Delta) = \begin{cases} V_1^s(\Delta_1^*) + \frac{\Delta - \Delta_1^*}{\lambda \mu_1^b + \kappa + r}, \text{ if } \Delta \leq \widehat{\Delta}_0, \\ V_1^s(\Delta_1^*) + \frac{\widehat{\Delta}_0 - \Delta_1^*}{\lambda \mu_1^b + \kappa + r} + \frac{\Delta - \widehat{\Delta}_0}{\kappa + r}, \text{ if } \Delta > \widehat{\Delta}_0. \end{cases}$$
(60)

Since $\Delta_1^* \leq \widehat{\Delta}_0$, we have the following chain of equalities:

$$V_{1}^{s}\left(\Delta_{1}^{*}\right) \stackrel{(a)}{=} \underbrace{\frac{1 + \Delta_{1}^{*} + \kappa \mathbf{E}\left[\max\left\{V_{1}^{s}\left(\Delta'\right), V_{1}^{h}\left(\Delta'\right)\right\}\right] - \epsilon + \lambda\mu_{1}^{b}\left(U + P_{1}\right)}{\lambda\mu_{1}^{b} + \kappa + r}}_{= \frac{(\kappa + r)V_{1}^{s}\left(\Delta_{1}^{*}\right) - \epsilon + \lambda\mu_{1}^{b}\left(U + P_{1}\right)}{\lambda\mu_{1}^{b} + \kappa + r} \stackrel{(d)}{=} -\frac{\epsilon}{\lambda\mu_{1}^{b}} + U + P_{1},$$
(61)

where (a) is due to (14), (b) is due to (13), (c) is due to (59), and (d) is the result after some algebra. Therefore, (61) and (59) lead to

$$V_1^h\left(\Delta_1^*\right) = -\frac{\epsilon}{\lambda\mu_1^b} + U + P_1.$$
(62)

Because $V_{1}^{h}(\Delta)$ is linear in Δ as shown in (56), we have

$$V_1^h(\Delta_0^*) = V_1^h(\Delta_1^*) + \frac{\Delta_0^* - \Delta_1^*}{\kappa + r} = -\frac{\epsilon}{\lambda \mu_1^b} + U + P_1 + \frac{\Delta_0^* - \Delta_1^*}{\kappa + r}.$$
 (63)

On the other hand,

$$U \stackrel{(a)}{=} V_1^b \left(\Delta_0^*\right) \stackrel{(b)}{=} \frac{-\epsilon + \lambda \mu_1^s \left[V_1^h \left(\Delta_0^*\right) - P_1\right] + \kappa \mathbf{E} \left[\max\left\{V_1^b \left(\Delta'\right), V_2^b \left(\Delta'\right), V_0^h \left(\Delta'\right)\right\}\right]}{\lambda \mu_1^s + \kappa + r}$$
$$= \frac{-\epsilon + \lambda \mu_1^s \left[V_1^h \left(\Delta_0^*\right) - P_1\right] + (\kappa + r) U}{\lambda \mu_1^s + \kappa + r} \stackrel{(d)}{=} -\frac{\epsilon}{\lambda \mu_1^s} + V_1^h \left(\Delta_0^*\right) - P_1, \tag{64}$$

where (a) is due to (45), (b) is due to (12), (c) is due to (15), and (d) can be obtained after some algebra. Substituting (63) into the above equation and rearranging, we obtain

$$\frac{\Delta_0^* - \Delta_1^*}{\kappa + r} = \frac{\epsilon}{\lambda \mu_1^s} + \frac{\epsilon}{\lambda \mu_1^b}.$$
(65)

This verifies $\Delta_0^* > \Delta_1^*$ when $\epsilon > 0$.

Step IV. From (61), (64), and (45), we obtain

$$V_1^s \left(\Delta_1^* \right) = -\frac{\epsilon}{\lambda \mu_1^b} + U + P_1,$$

$$V_0^h \left(\Delta_1^* \right) = U,$$

$$V_1^h \left(\Delta_0^* \right) = U + P_1 + \frac{\epsilon}{\lambda \mu_1^s},$$

$$V_1^b \left(\Delta_0^* \right) = U.$$

Substituting the above into (19) and rearranging, we obtain

$$\mu_1^b = \mu_1^s. (66)$$

Let $\mu_1^{\epsilon} \equiv \mu_1^{b}$. Condition (65) can be rewritten as

$$\frac{\Delta_0^* - \Delta_1^*}{\kappa + r} = \frac{2\epsilon}{\lambda \mu_1^\epsilon}.$$
(67)

Step V. From (58), we have

$$\mathbf{E}\left[\max\left\{V_{1}^{s}\left(\Delta\right),V_{1}^{h}\left(\Delta\right)\right\}\right] = \int_{0}^{\Delta_{1}^{*}} V_{1}^{s}\left(\Delta\right) dF\left(\Delta\right) + \int_{\Delta_{1}^{*}}^{\overline{\Delta}} V_{1}^{h}\left(\Delta\right) dF\left(\Delta\right).$$
(68)

Here, $V_{1}^{h}\left(\Delta\right)$ can be expressed as

$$V_1^h\left(\Delta\right) = V_1^h\left(\Delta_1^*\right) + \frac{\Delta - \Delta_1^*}{\kappa + r}$$

Substituting the above expression and (60) into (68), after some algebra, we have

$$\mathbf{E}\left[\max\left\{V_{1}^{s}\left(\Delta\right),V_{1}^{h}\left(\Delta\right)\right\}\right] = V_{1}^{h}\left(\Delta_{1}^{*}\right) - \frac{\int_{0}^{\Delta_{1}^{*}}F\left(\Delta\right)d\Delta}{\lambda\mu_{1}^{b} + \kappa + r} + \frac{\int_{\Delta_{1}^{*}}^{\overline{\Delta}}\left[1 - F\left(\Delta\right)\right]d\Delta}{\kappa + r}.$$
(69)

From (13), we have

$$V_1^h\left(\Delta_1^*\right) = \frac{1 + \Delta_1^* + \kappa \mathbf{E}\left[\max\left\{V_1^s\left(\Delta'\right), V_1^h\left(\Delta'\right)\right\}\right]}{\kappa + r},\tag{70}$$

Substituting this into (69) and rearranging, we have

$$\mathbf{E}\left[\max\left\{V_{1}^{s}\left(\Delta\right),V_{1}^{h}\left(\Delta\right)\right\}\right] = \frac{\kappa+r}{r}\left[\frac{1+\Delta_{1}^{*}}{\kappa+r} - \frac{\int_{0}^{\Delta_{1}^{*}}F\left(\Delta\right)d\Delta}{\lambda\mu_{1}^{b}+\kappa+r} + \frac{\int_{\Delta_{1}^{*}}^{\overline{\Delta}}\left[1-F\left(\Delta\right)\right]d\Delta}{\kappa+r}\right]$$

.

The above equation, (49), (62), and (70) imply

$$P_{1} = \frac{1 + \Delta_{1}^{*}}{r} + \frac{\epsilon}{\lambda \mu_{1}^{\epsilon}} + \frac{\kappa}{r} \left[\frac{\int_{\Delta_{0}^{*}}^{\Delta_{0}^{*}} \left[1 - F\left(\Delta\right)\right] d\Delta}{\lambda \mu_{1}^{\epsilon} + \kappa + r} - \frac{\int_{0}^{\Delta_{1}^{*}} F\left(\Delta\right) d\Delta}{\lambda \mu_{1}^{\epsilon} + \kappa + r} + \frac{\int_{\Delta_{1}^{*}}^{\Delta_{0}^{*}} \left[1 - F\left(\Delta\right)\right] d\Delta}{\kappa + r} \right].$$

Step VI. From (52), we have

$$\mathbf{E}\left[\max\left\{V_{2}^{s}\left(\Delta\right),V_{2}^{h}\left(\Delta\right)\right\}\right]=\int_{0}^{\Delta_{0}^{**}}V_{2}^{s}\left(\Delta\right)dF\left(\Delta\right)+\int_{\Delta_{0}^{**}}^{\overline{\Delta}}V_{2}^{h}\left(\Delta\right)dF\left(\Delta\right).$$

From (53) and (51), we obtain

$$V_2^h\left(\Delta\right) = U + P_2 + \frac{\lambda\mu_1^s}{\lambda\mu_1^s + \kappa + r} \frac{\Delta_0^{**} - \Delta_0^*}{\kappa + r} + \frac{\Delta - \Delta_0^{**}}{\kappa + r}$$

Substituting the above equation and $V_{2}^{s}(\Delta)$ in (51), we obtain

$$\mathbf{E}\left[\max\left\{V_{2}^{s}(\Delta), V_{2}^{h}(\Delta)\right\}\right] = U + P_{2} + \frac{\lambda\mu_{1}^{s}}{\lambda\mu_{1}^{s} + \kappa + r} \frac{\int_{\Delta_{0}^{s}}^{\Delta_{0}^{s}} \left[1 - F\left(\Delta\right)\right] d\Delta}{\kappa + r} + \frac{\int_{\Delta_{0}^{s}}^{\overline{\Delta}} \left[1 - F\left(\Delta\right)\right] d\Delta}{\kappa + r}.$$

The above equation, (54), and (49) imply

$$P_2 = \frac{1 + \Delta_0^{**}}{r} - \frac{\lambda \mu_1^{\epsilon}}{\lambda \mu_1^{\epsilon} + \kappa + r} \frac{\Delta_0^{**} - \Delta_0^*}{r}.$$
(71)

Step VII. Substituting (21) into (5) and (7), we have

$$\kappa \left(\mu_{0}^{h} + X_{2} + \mu_{1}^{b}\right) F\left(\Delta_{0}^{**}\right) - \kappa \mu_{1}^{b} = \lambda \mu_{1}^{b} \mu_{1}^{s} + \kappa \left(\mu_{0}^{h} + \mu_{1}^{b} + X_{2}\right) F\left(\Delta_{0}^{*}\right),$$

$$\kappa \mu_{0}^{h} = \lambda \mu_{1}^{b} \mu_{1}^{s} + \kappa \left(\mu_{0}^{h} + \mu_{1}^{b} + X_{2}\right) F\left(\Delta_{0}^{*}\right).$$
(72)

The above two equations imply

$$F\left(\Delta_{0}^{**}\right) = 1 - \frac{X_{2}}{\mu_{0}^{h} + X_{2} + \mu_{1}^{b}}.$$

Substituting (11) and (20) into the above equation, we have (23). Substituting (11) and (20) in (72), we obtain

$$\kappa (N - X_1 - X_2) - \kappa \mu_1^{\epsilon} = \lambda (\mu_1^{\epsilon})^2 + \kappa (N - X_1) F(\Delta_0^*).$$
(73)

From (20) and (6), we have

$$\kappa \mu_1^{\epsilon} + \lambda \left(\mu_1^{\epsilon}\right)^2 = \kappa X_1 F\left(\Delta_1^*\right). \tag{74}$$

When $\epsilon \to 0$, Δ_0^* and Δ_1^* will converge to the same limit, which we denote as Δ^* , and let $\mu_1 \equiv \lim_{\epsilon \to 0} \mu_1^{\epsilon}$. Moreover, from (73) and (74), we obtain a quadratic equation of μ_1 :

$$(\mu_1)^2 + \frac{\kappa}{\lambda}\mu_1 - \frac{\kappa X_1}{\lambda} \left(1 - \frac{X_1 + X_2}{N}\right) = 0.$$
(75)

The positive root is (30). Substituting it into (73), we have (22). It is straightforward to obtain the comparative statics in Propositions 2–5.

Proof of Corollary 1

With $f(\cdot)$ in (36), Proposition 3 implies that LP is increasing in X_2 if and only if

$$\frac{\frac{1}{a} - B}{N^{\frac{1}{a}}} > \frac{\frac{1}{a} - B + \frac{(1-B)a+1}{a(a+1)} \frac{\kappa}{r} F(\Delta^{**})}{(N - X_1)^{\frac{1}{a}}},$$
(76)

where $B \in (0, \frac{1}{2})$ is given by

$$B = \frac{\frac{\lambda \kappa X_1}{2} F\left(\Delta^*\right)}{\left(\frac{\kappa}{2}\right)^2 + \lambda \kappa X_1 F\left(\Delta^*\right) + \left(\frac{\kappa}{2} + r\right) \sqrt{\left(\frac{\kappa}{2}\right)^2 + \lambda \kappa X_1 F\left(\Delta^*\right)}}$$

There are 3 cases. Case 1: If $a < \frac{1}{B}$, (76) can be rewritten as

$$\frac{\frac{1}{a} - B}{\frac{1}{a} - B + \frac{(1-B)a+1}{a(a+1)}\frac{\kappa}{r}F(\Delta^{**})} > \frac{N^{\frac{1}{a}}}{(N-X_1)^{\frac{1}{a}}}.$$

The left hand side (LHS) of the above inequality is smaller than 1, while the right hand side (RHS) is larger than 1. So, the inequality never holds and LP is decreasing in X_2 .

Case 2: If $\frac{1}{B} \leq a < a_1$, where a_1 is given by

$$a_1 = \frac{1-B}{2B} \left(1 + \frac{\kappa}{r} F\left(\Delta^{**}\right)\right) + \sqrt{\left(\frac{1-B}{2B}\right)^2 \left(1 + \frac{\kappa}{r} F\left(\Delta^{**}\right)\right)^2 + \frac{1}{B} \left(1 + \frac{\kappa}{r} F\left(\Delta^{**}\right)\right)},$$

the LHS of (76) is negative while the RHS of (76) is positive, so the inequality never holds. Therefore, LP is decreasing in X_2 . Case 3: If $a \ge a_1$, (76) holds if and only if

$$\frac{N - X_1}{N} < \left[1 - \frac{(1 - B)a + 1}{(a + 1)(aB - 1)}\frac{\kappa}{r}F(\Delta^{**})\right]^a,\tag{77}$$

Note that the LHS of (77) is between 0 and 1. The RHS of (77) is increasing in a. Moreover, RHS = 0 if $a = a_1$ and RHS>1 if a is sufficiently large. Hence, there exists a unique $\hat{a} > a_1$ such that

$$\frac{N-X_1}{N} = \left[1 - \frac{(1-B)\,\widehat{a}+1}{(\widehat{a}+1)\,(\widehat{a}B-1)}\frac{\kappa}{r}F\left(\Delta^{**}\right)\right]^{\widehat{a}} \tag{78}$$

and inequality (77) holds if and only if $a > \hat{a}$.

Therefore, combining all three cases, we obtain that the liquidity premium is decreasing in X_2 for $a < \hat{a}$ and increasing in X_2 for $a > \hat{a}$.

Proof of Proposition 6

We first compute an investor's average value function across Δ in the steady state. For this, we use $g_i^x(\Delta)$, where x = b, s, h and i = 0, 1, 2, to denote the density of investors with value function $V_i^x(\Delta)$. Since one can sell or buy asset 2 immediately, we have $g_2^b(\Delta) = o(1)$ and $g_2^s(\Delta) = o(1)$ for all Δ . In the steady state, the density and value function for other types of investors are the following: i) inactive non-owners: $V_0^h(\Delta) = U$ is given by (49) and $g_0^h(\Delta) = (N - X_1 - X_2 - \mu_1) \frac{f(\Delta)}{F(\Delta^*)}$ for $\Delta \in [0, \Delta^*]$; ii) buyers of asset 1: $V_1^b(\Delta)$ is given by (47) and $g_1^b(\Delta) = \mu_1 \frac{f(\Delta)}{F(\Delta^{**}) - F(\Delta^*)}$ for $\Delta \in [\Delta^*, \Delta^{**}]$; iii) inactive owners of asset 1: $V_1^h(\Delta) = U + P_1 + \frac{\Delta - \Delta^*}{\kappa + r}$ for $\Delta \in [\Delta^*, \Delta^{**}]$, and

$$g_{1}^{h}(\Delta) = \begin{cases} \left[N - \frac{\mu_{1}}{F(\Delta^{**}) - F(\Delta^{*})} \right] f(\Delta), \text{ for } \Delta \in \left[\Delta^{*}, \Delta^{**} \right], \\ X_{1}f(\Delta), \text{ for } \Delta \in \left[\Delta^{**}, \overline{\Delta} \right]; \end{cases}$$

iv) sellers of asset 1: $V_1^s(\Delta) = U + P_1 + \frac{\Delta - \Delta^*}{\lambda \mu_1 + \kappa + r}$ for $\Delta \in [\underline{\Delta}, \Delta^*]$ and $g_1^s(\Delta) = \mu_1 \frac{f(\Delta)}{F(\Delta^*)}$ for $\Delta \in [\underline{\Delta}, \Delta^*]$; v) owners of asset 2: $V_2^h(\Delta) = U + P_2 + \frac{\Delta - \Delta^*}{\kappa + r} - \frac{\Delta^{**} - \Delta^*}{\lambda \mu_1 + \kappa + r}$ and $g_2^h(\Delta) = V$

 $(N - X_1) f(\Delta)$ for $\Delta \in [\Delta^{**}, \overline{\Delta}]$. The expected welfare is given by

$$\mathbf{E}\left[V\left(\Delta\right)\right] = \frac{1}{N} \left[\int_{0}^{\Delta^{*}} V_{0}^{h}\left(\Delta\right) g_{0}^{h}\left(\Delta\right) d\Delta + \int_{\Delta^{*}}^{\Delta^{**}} V_{1}^{b}\left(\Delta\right) g_{1}^{b}\left(\Delta\right) d\Delta + \int_{\Delta^{*}}^{\overline{\Delta}} V_{1}^{s}\left(\Delta\right) g_{1}^{h}\left(\Delta\right) d\Delta + \int_{\Delta^{**}}^{\overline{\Delta}} V_{2}^{h}\left(\Delta\right) g_{2}^{h}\left(\Delta\right) d\Delta \right]$$
$$= \frac{1}{r} \left[\frac{X_{1} + X_{2}}{N} + \int_{\Delta^{*}}^{\overline{\Delta}} \Delta dF\left(\Delta\right)\right] - \frac{\frac{\kappa}{r} I_{1} + \mu_{1} I_{2}}{\lambda \mu_{1} + \kappa + r},$$
(79)

where

$$I_{1} = \left(1 - \frac{X_{1}}{N}\right) \int_{\Delta^{*}}^{\Delta^{**}} \left[F\left(\Delta^{**}\right) - F\left(\Delta\right)\right] d\Delta + \frac{X_{1}}{N} \int_{0}^{\Delta^{*}} F\left(\Delta\right) d\Delta,$$

$$I_{2} = \frac{1}{N} \left[\int_{\Delta^{*}}^{\Delta^{**}} \frac{F\left(\Delta\right) - F\left(\Delta^{*}\right)}{F\left(\Delta^{**}\right) - F\left(\Delta^{*}\right)} d\Delta + \int_{\underline{\Delta}}^{\Delta^{*}} \frac{F\left(\Delta\right)}{F\left(\Delta^{*}\right)} d\Delta\right].$$

Note that the first term in (79) is the expected utility with no friction, and the second term is the welfare loss due to search friction. Since μ_1 itself is also a function of λ , we will use the notation $\mu_1(\lambda)$ to make it explicit. We define the following function

$$G(x,y) \equiv -\frac{\frac{\kappa}{r}I_1 + I_2y}{x + \kappa + r}, \text{ for } x > 0, y > 0,$$

and so the welfare loss is $-G(\lambda \mu_1(\lambda), \mu_1(\lambda))$. It is easy to see that $G(\lambda \mu_1(\lambda), \mu_1(\lambda))$ is strictly increasing in λ and strictly concave in λ and converges to zero when $\lambda \to \infty$.

The optimization problem (37) is equivalent to

$$\max_{\lambda_{i}} G\left(\left[\alpha\lambda_{i}+(1-\alpha)\,\overline{\lambda}\right]\mu_{1}\left(\overline{\lambda}\right),\mu_{1}\left(\overline{\lambda}\right)\right)-\Gamma\left(\lambda_{i}\right)$$

The decentralized choice λ^d is characterized by the following first order condition:

$$\alpha \mu_1 \left(\lambda^d \right) \frac{\partial G}{\partial x} \left(\lambda^d \mu_1 \left(\lambda^d \right), \mu_1 \left(\lambda^d \right) \right) = \Gamma' \left(\lambda^d \right).$$
(80)

The optimization problem (38) is equivalent to

$$\max_{\lambda_{i}} G\left(\lambda \mu_{1}\left(\lambda\right), \mu_{1}\left(\lambda\right)\right) - \Gamma\left(\lambda\right).$$

The centralized choice λ^c is characterized by the following first order condition:

$$\left[\frac{\partial G\left(\lambda\mu_{1}\left(\lambda\right),\mu_{1}\left(\lambda\right)\right)}{\partial x}\frac{d\left[\lambda\mu_{1}\left(\lambda\right)\right]}{d\lambda}+\frac{\partial G\left(\lambda\mu_{1}\left(\lambda\right),\mu_{1}\left(\lambda\right)\right)}{\partial y}\frac{d\mu_{1}\left(\lambda\right)}{d\lambda}\right]\right|_{\lambda=\lambda^{c}}=\Gamma'\left(\lambda^{c}\right).$$
(81)

Define

$$\begin{split} H\left(\lambda\right) &\equiv \alpha \mu_{1}\left(\lambda\right) \frac{\partial G}{\partial x}\left(\lambda \mu_{1}\left(\lambda\right), \mu_{1}\left(\lambda\right)\right) = \alpha \mu_{1}\left(\lambda\right) \frac{-G\left(\lambda \mu_{1}\left(\lambda\right), \mu_{1}\left(\lambda\right)\right)}{\lambda \mu_{1}\left(\lambda\right) + \kappa + r}, \\ K\left(\lambda\right) &\equiv \frac{\mu_{1}\left(\lambda\right)}{2} \frac{\lambda \mu_{1}\left(\lambda\right) + \kappa}{\lambda \mu_{1}\left(\lambda\right) + \frac{\kappa}{2}} \frac{-G\left(\lambda \mu_{1}\left(\lambda\right), \mu_{1}\left(\lambda\right)\right)}{\lambda \mu_{1}\left(\lambda\right) + \kappa + r} + \frac{\left(\mu_{1}\left(\lambda\right)\right)^{2}}{2\lambda \mu_{1}\left(\lambda\right) + \kappa} I_{2}, \end{split}$$

then (81) and (80) can be rewritten as

$$H(\lambda^{d}) = \Gamma'(\lambda^{d}),$$

$$K(\lambda^{c}) = \Gamma'(\lambda^{c}),$$

and

$$K\left(\lambda\right)-H\left(\lambda\right)=\frac{\mu_{1}\left(\lambda\right)}{\left[\lambda\mu_{1}\left(\lambda\right)+\kappa+r\right]^{2}}J\left(\lambda\right),$$

where

$$J(\lambda) \equiv \left[\frac{1}{2} - \alpha + \frac{\frac{\kappa}{2}}{2\lambda\mu_1(\lambda) + \kappa}\right] \frac{\kappa}{r} I_1 + \left[1 - \alpha + \frac{\kappa + r}{2\lambda\mu_1(\lambda) + \kappa}\right] \mu_1(\lambda) I_2.$$

It can be shown that $J(\lambda)$ is decreasing in λ , and

$$J(\lambda)|_{\lambda=0} = (1-\alpha)\frac{\kappa}{r}I_1 + \left(2-\alpha+\frac{r}{\kappa}\right)I_2X_1F(\Delta^*) > 0,$$

$$J(\lambda)|_{\lambda=\infty} = \left(\frac{1}{2}-\alpha\right)\frac{\kappa}{r}I_1.$$

If $\alpha \leq \frac{1}{2}$, then $J(\lambda)|_{\lambda=\infty} > 0$ and $J(\lambda) > J(\lambda)|_{\lambda=\infty} > 0$ for any finite λ because $J(\lambda)$ is decreasing in λ . That is, $K(\lambda) > H(\lambda)$ for any finite λ . In this case, we have $\lambda^c > \lambda^d$. To see this, we suppose $\lambda^c < \lambda^d$. We then have

$$\Gamma'(\lambda^d) = H(\lambda^d) < H(\lambda^c) < K(\lambda^c) = \Gamma'(\lambda^c).$$

However, $\Gamma''(\cdot) > 0$ implies that $\Gamma'(\lambda^c) < \Gamma'(\lambda^d)$. This results in a contradiction.

For the case of $\alpha > \frac{1}{2}$, Figure 3 is sufficient to show that both over- and underinvestment are possible. In the online appendix, we characterize the necessary and sufficient condition for over- and underinvestment.

Proof of Proposition 7

The proof of this proposition is parallel to that of Proposition 1. The extra feature is that during each instant, a fraction $\pi X_1 dt$ of asset 1 is wiped out, and the same amount of asset 1 is issued into the economy. Instead of the quadratic equation (75) in the baseline model, we now have a more general equation (41) to determine μ_1^b . Details for the calculations are in the online appendix.

Proof of Proposition 8

From (41), we expand μ_1^b as

$$\mu_1^b = m_1^b / \sqrt{\lambda} + o\left(1/\sqrt{\lambda}\right),\tag{82}$$

where

$$m_1^b = \sqrt{X_1 \left[\pi + \kappa \left(1 - \frac{X_1 + X_2}{N} \right) \right]}.$$

From (82), we can obtain

$$\begin{aligned} \Delta^{\dagger} &= \Delta^* + o\left(1/\sqrt{\lambda}\right), \\ \Delta^{\dagger\dagger} &= F^{-1}\left(1 - \frac{X_2}{N - \frac{\kappa}{\pi + \kappa}X_1}\right) + o\left(1\right), \end{aligned}$$

where Δ^* is given by (22). We can thus expand P_1 and the safety premium as

$$P_{1} = \frac{1 + \Delta^{\dagger}}{\pi + r} + o(1),$$

$$SP = \frac{\pi (1 + \Delta^{\dagger})}{r(\pi + r)} + o(1).$$

Therefore, when λ is sufficiently large, we have

$$\frac{\partial SP}{\partial X_2} = -\frac{\pi}{r(\pi+r)Nf(\Delta^{\dagger})} < 0,$$

$$\frac{\partial^2 SP}{\partial X_2 \partial \pi} = -\frac{1}{(\pi+r)^2 Nf(\Delta^{\dagger})} < 0.$$

References

- Bansal, Ravi, and John Coleman, 1996, A Monetary Explanation of the Equity Premium, Term Premium, and Risk-Free Rate Puzzles, *Journal of Political Economy*, 104, 1135–1171.
- Duffie, Darrell, Nicolae Garleanu, and Lasse Pedersen, 2002, Securities Lending, Shorting and Pricing, Journal of Financial Economics, 66, 307–339.
- Duffie, Darrell, Nicolae Garleanu, and Lasse Pedersen, 2005, Over-the-Counter Markets, *Econometrica*, 73, 1815–1847.
- Duffie, Darrell, Nicolae Garleanu, and Lasse Pedersen, 2007, Valuation in Over-the-Counter Markets, *Review of Financial Studies*, 66, 307–339.
- Gorton, Gary, 2010, Slapped by the Invisible Hand: The Panic of 2007.
- He, Zhiguo, and Konstantin Milbradt, 2013, Endogenous Liquidity and Defaultable Debt, *Econometrica*, forthcoming.
- Kiyotaki, Nobuhiro, and Randall Wright, 1989, On Money as a Medium of Exchange, Journal of Political Economy, 97, 927–954.
- Krishnamurthy, Arvind, and Annette Vissing-Jorgensen, 2012, The Aggregate Demand for Treasury Debt, *Journal of Political Economy*, 120, 233–267.
- Lagos, Ricardo, 2010, Asset Prices and Liquidity in an Exchange Economy, Journal of Monetary Economy, 57, 913–930.
- Lagos Ricardo, and Guillaume Rocheteau, 2009, Liquidity in Asset Markets with Search Frictions, *Econometrica*, 77, 403–426.
- Lagos, Ricardo, Guillaume Rocheteau, and Pierre-Olivier Weill, 2011, Crises and Liquidity in OTC markets, *Journal of Economic Theory*, 146, 2169–2205.
- Lester, Benjamin, Andrew Postlewaite, and Randall Wright, 2012, Information, Liquidity, Asset Prices, and Monetary Policy, *Review of Economic Studies*, 79, 1209–1238.
- Sidrauski, Miguel, 1967, Rational Choice and Patterns of Growth in a Monetary Economy, A.E.R. Papers and Proceedings, 57, 534–44.
- Vayanos, Dimitri, and Tan Wang, 2007, Search and Endogenous Concentration of Liquidity in Asset Markets, Journal of Economic Theory, 66, 307–339.
- Vayanos, Dimitri, and Pierre-Olivier Weill, 2008, A Search-Based Theory of the On-therun Phenomenon, Journal of Finance, 63, 1361–1398.
- Vayanos, Dimitri, and Jean-Luc Vila, 2009, A Preferred-Habitat Model of the Term-Structure of Interest Rates, working paper.

- Weill, Pierre-Olivier, 2007, Leaning Against the Wind, *Review of Economic Studies*, 74, 1329–1354.
- Weill, Pierre-Olivier, 2008, Liquidity Premia in Dynamic Bargaining Markets, Journal of Economic Theory, 140, 66–96.
- Williamson, Stephen, and Randall Wright, 2010, New Monetarist Economics: Methods, St. Louis Federal Reserve Bank Review, 92, 265–302.
- Williamson, Stephen, and Randall Wright, 2011, New Monetarist Economics: Models, in *Handbook of Monetary Economics*, vol. 3A, B. Friedman and M. Woodford, eds., Elsevier, 25–96.